

Illinois Open Educational Resources (IOER)

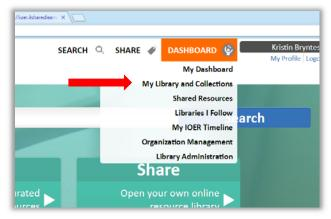
ioer.ilsharedlearning.org

Manage Your Personal Library

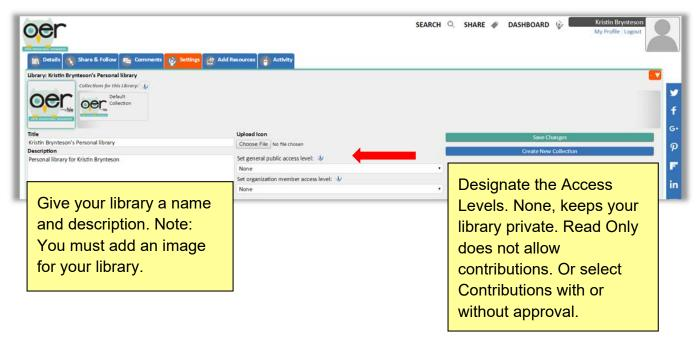
Every registered user on IOER had a personal library for curating and organizing resources. You control the settings and structure of your personal library and can change or update them at any time.

Update Settings

1. Open your library using the Dashboard menu at the top of the screen. Select *My Libraries/Collections*.



2. Select the Settings Tab to update your library settings.



IOER User Guide: Manage Your Personal Library



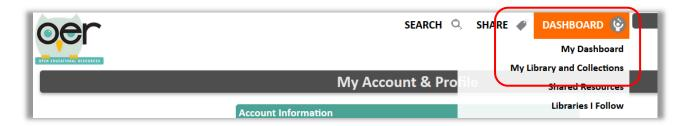
Illinois Open Educational Resources (IOER)

ioer.ilsharedlearning.org

3. Click Save Changes when complete.



- 4. Return to the *Settings* tab if you need to update library settings or create or update a collection.
- 5. To access your library at any time, use the Dashboard menu at the top of your screen. Then select *My Library and Collections*.



IOER User Guide: Manage Your Personal Library